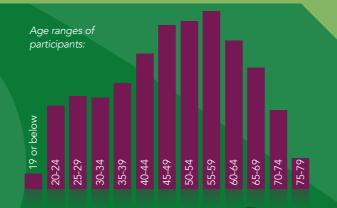
Summary of results for:

# THE MAORI IDENTITY & **FINANCIAL ATTITUDES STUDY**

This infographic is for MIFAS participants

The Māori Identity and Financial Attitudes Study started in 2017. Over 7000 people who indicated Māori descent on the New Zealand electoral role participated.

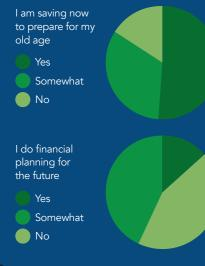
7019 PARTICIPANTS **MEAN AGE: 48 YEARS OLD** 61.8% FEMALE / 38.2% MALE 95% KNOW THEIR IWI



TE RANGAHAU O TE Tuakiri māori me Ngāwaiaroā-pūtea



### **PERSONAL FINANCE**



I have an iwi managed savings programme:								
YES	NO							
I have KiwiSaver:								
YES	NO							
I have another retirement savings programme other than KiwiSaver:								
YES	NO							
I have my own personal savings:								
YES	NO							
I have insurance:								
YES	NO							
I have stocks or shares:								
YES	NO							

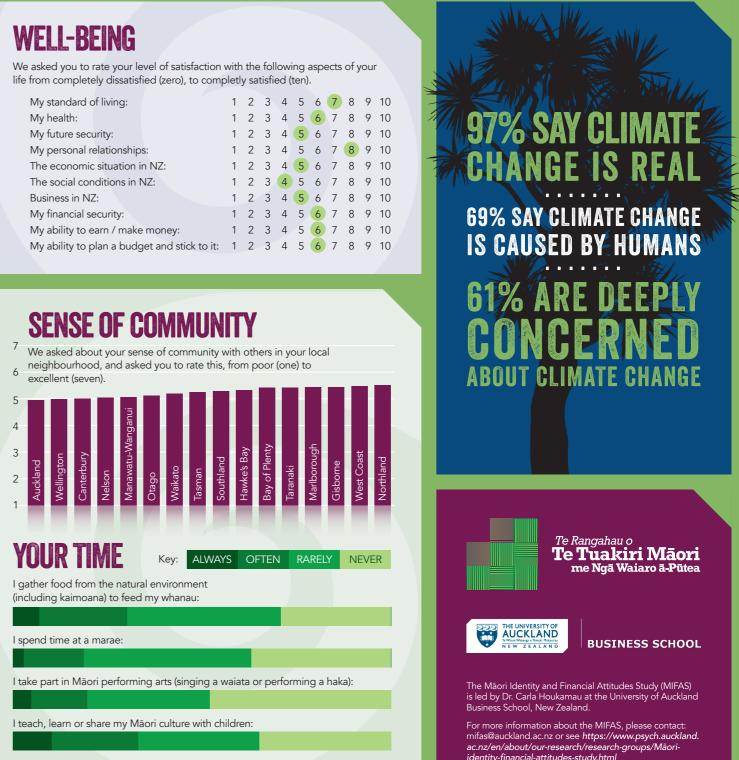


## **MĀORI AT WORK**

**80.5% ARE PAID EMPLOYEES 11% ARE SELF EMPLOYED** WITH NO STAFF 5.5% ARE SELF EMPLOYED WITH STAFF

My star	idard of living:		1	2	3	4	5	6	7	8	9
My hea	lth:		1	2	3	4	5	6	7	8	9
My futu	re security:		1	2	3	4	5	6	7	8	9
My per	sonal relationship	s:	1	2	3	4	5	6	7	8	9
The economic situation in NZ:		1	2	3	4	5	6	7	8	9	
The social conditions in NZ:		1	2	3	4	5	6	7	8	9	
Busines	s in NZ:		1	2	3	4	5	6	7	8	9
My financial security:		1	2	3	4	5	6	7	8	9	
My ability to earn / make money:			1	2	3	4	5	6	7	8	9
My abil	ity to plan a budg	get and stick to it:	1	2	3	4	5	6	7	8	9

neighbourhood, and asked you to rate this, from poor (one) to



I watch Māori television:

Key:

### I AGREE I SOMEWHAT AGREE I DON'T AGREE

There are lots of Māori role models in business:

I enjoy doing things to improve my skills and performance:

Iwi assets should be protected and not put at risk for profits.

The MIFAS is funded by a Marsden Fund grant awarded to Carla Houkamau, Chris Sibley and Manuka Henare.